

PITTSBURG 2025 HOUSING OUTLOOK Full Circle

Dr. Stanley D. Longhofer October 15, 2025





The slides from today's presentation are available on the WSU Center for Real Estate website at

wichita.edu/realestate





2025 Crawford County Outlook Sponsor

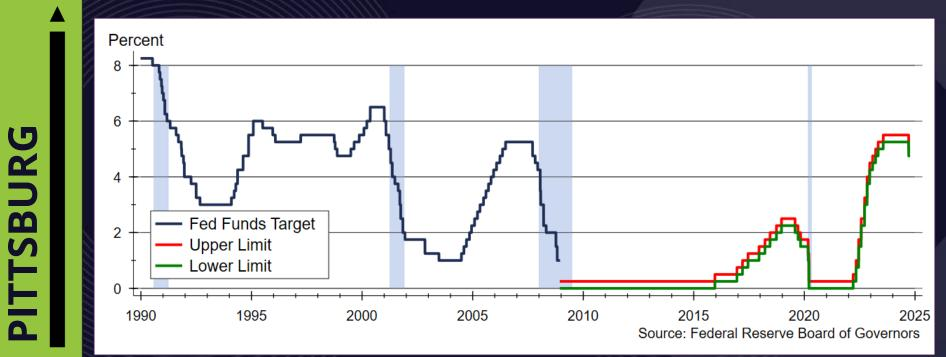


Security 1st Title





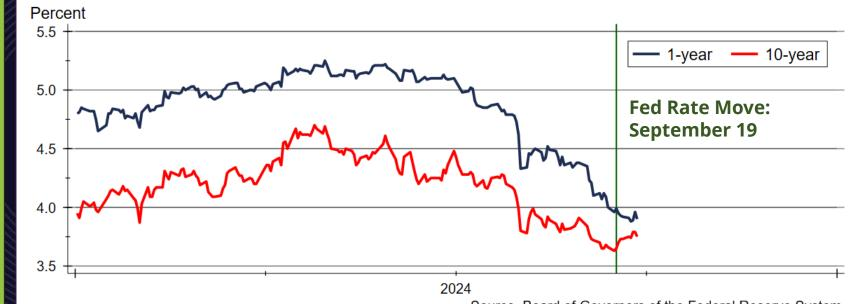
Fed Funds Target Rate







Treasury Rates Following Fed Move

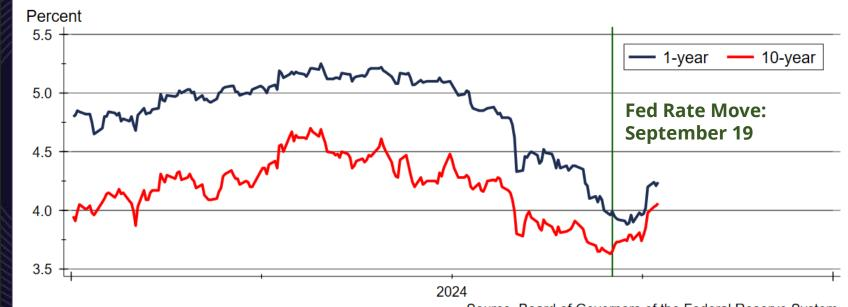


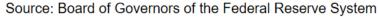
Source: Board of Governors of the Federal Reserve System





Treasury Rates Following Fed Move and after Jobs Report

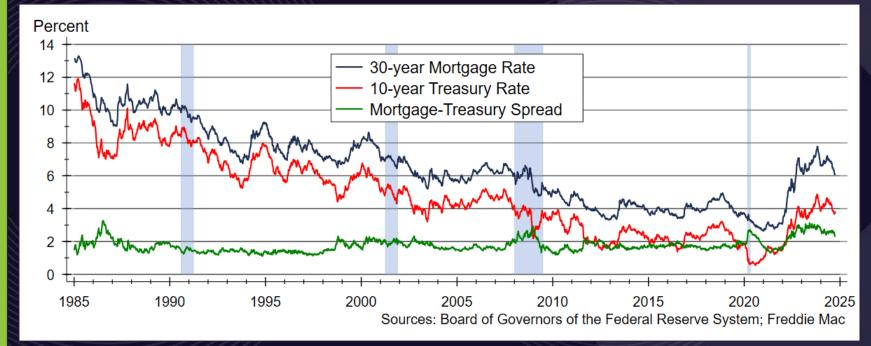








Mortgage Risk Premium Remains Higher than Normal

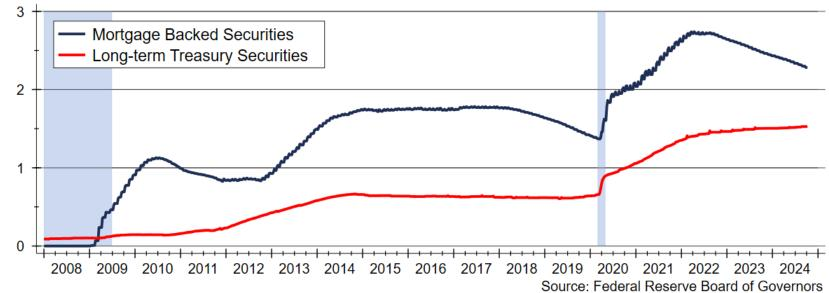






Federal Reserve is Reducing Its MBS Portfolio

Trillions of Dollars







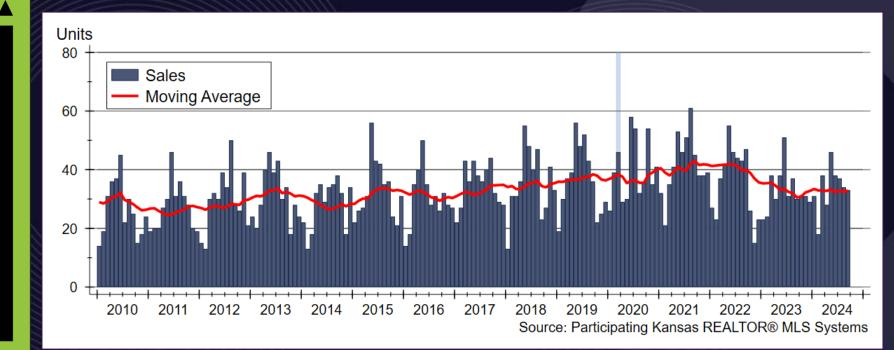
MBA Mortgage Rate Forecast







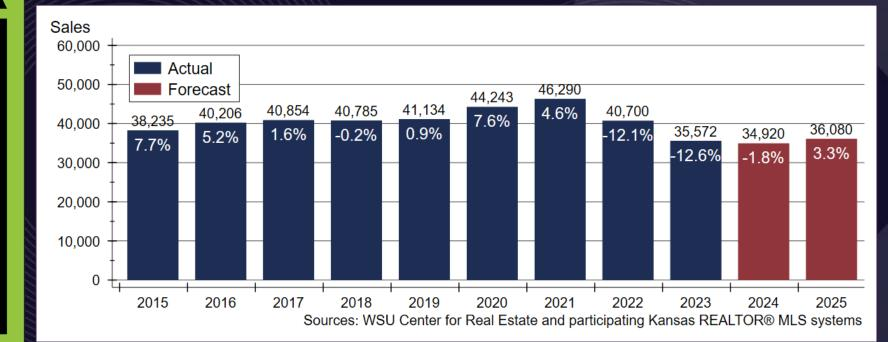
Crawford County Home Sales Activity









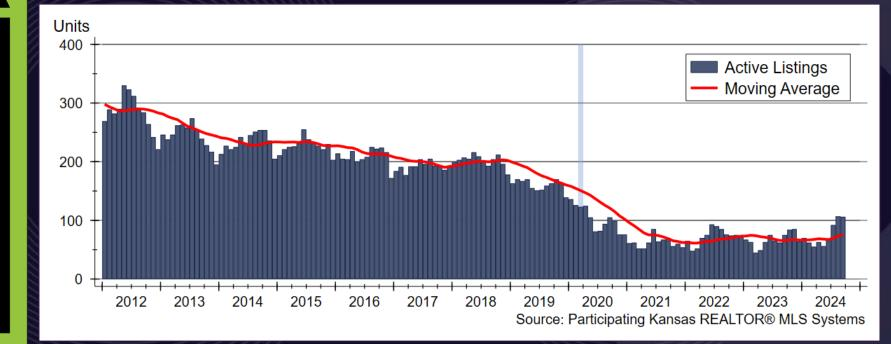








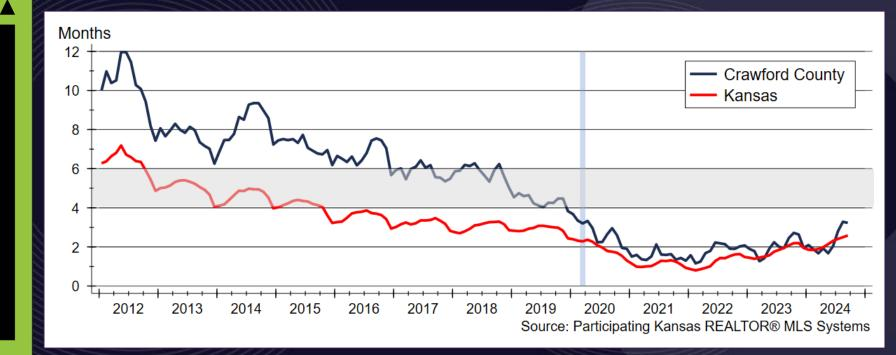
Crawford County Active Listings







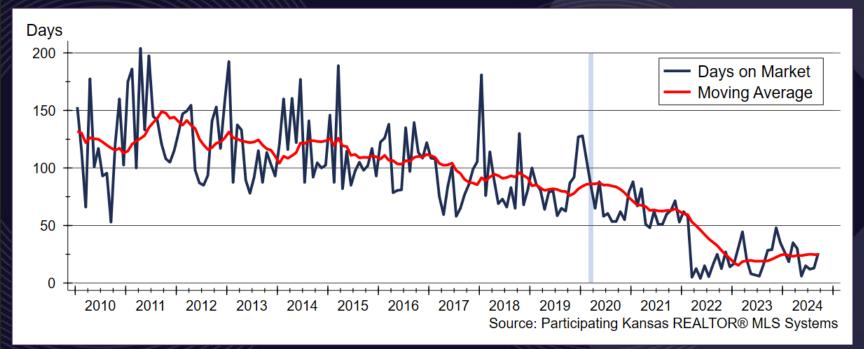
Inventory of Homes Available for Sale







Crawford County Median Days On Market

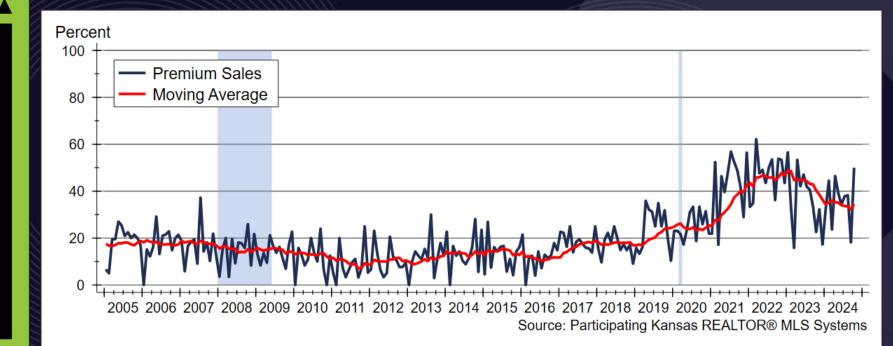








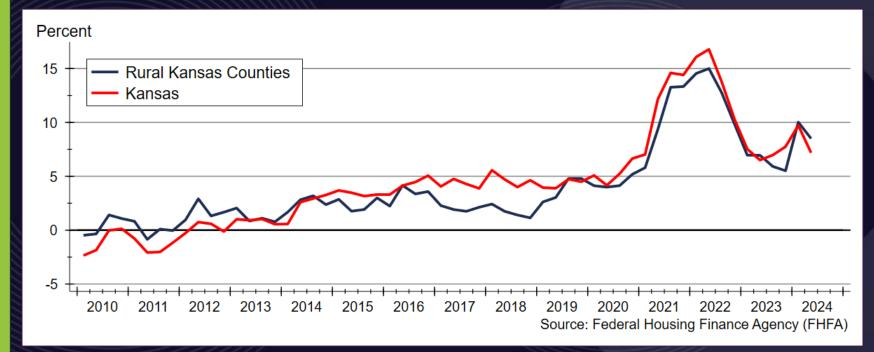
Crawford County Premium Sales







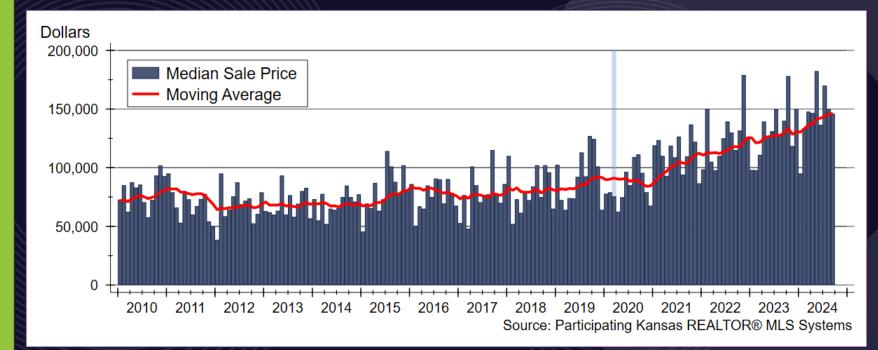
Home Price Appreciation Continues to be Strong







Crawford County Median Sale Price







Kansas Home Price Appreciation Forecast

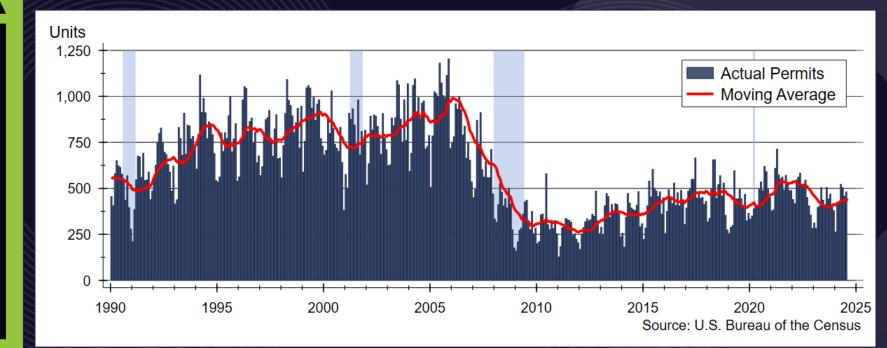






25

Kansas Single-Family Building Permits

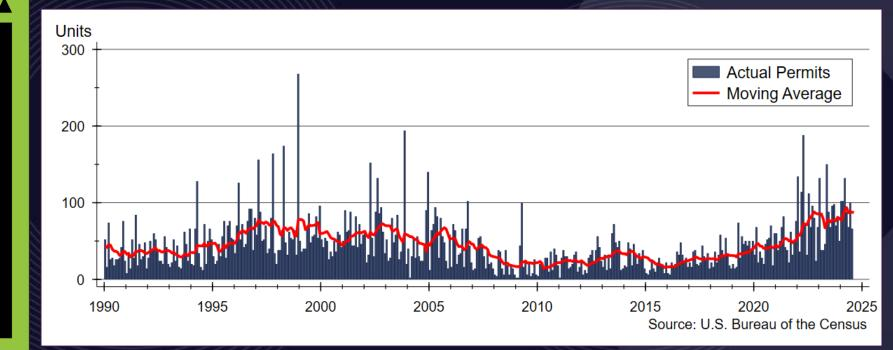








Kansas Two-Family Building Permits







Kansas Single-Family Home Construction Forecast







2025 Kansas Housing Forecast

| | 2022 | 2023 | 2024 | 2025 |
|----------------------------|---------------|---------------|-----------------|-----------------|
| | <u>Actual</u> | <u>Actual</u> | <u>Forecast</u> | <u>Forecast</u> |
| Total Home | 40,700 units | 35,572 units | 34,920 units | 36,080 units |
| Sales | -12.1% | -12.6% | -1.8% | +3.3% |
| SF Building | 5,567 units | 4,927 units | 5,175 units | 5,090 units |
| Permits | -15.3% | -11.5% | +5.0% | -1.6% |
| Home Price Appreciation | +10.3% | +7.7% | +7.9% | +6.0% |





2025 Major Markets Forecast

| | <u>KC</u> | <u>Lawrence</u> | <u>Manhattan</u> | <u>Topeka</u> | <u>Wichita</u> |
|----------------------------|--------------|-----------------|------------------|---------------|----------------|
| Total Home | 36,300 units | 1,080 units | 1,800 units | 2,840 units | 9,550 units |
| Sales | +4.4% | -0.9% | +11.1% | -0.7% | +2.0% |
| SF Building | 4,465 units | 235 units | 255 units | 365 units | 1,285 units |
| Permits | +0.7% | -2.1% | +2.0% | +2.8% | +4.9% |
| Home Price Appreciation | +5.6% | +3.4% | +4.9% | +4.2% | +7.7% |





2025 Crawford County Outlook Sponsor



Security 1st Title







CRAVFORD 2025 HOUSING OUTLOOK Full Circle

Dr. Stanley D. Longhofer October 15, 2025



