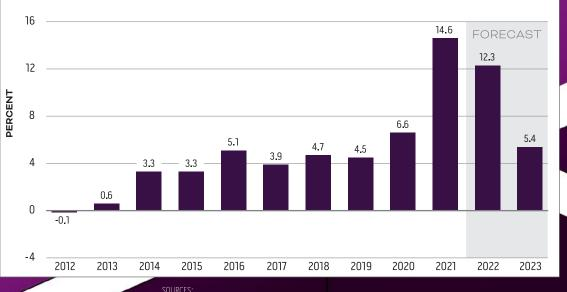
FOR THE LATEST DATA AND ANALYSIS ON REAL ESTATE MARKETS IN KANSAS, VISIT WICHITA.EDU/REALESTATE

The Center for Real Estate was created to help deepen the connections between the region's professional real estate community and the academic programs at Wichita State University. Whether you want to better understand the area's real estate markets or engage our students as interns or full-time employees, the WSU Center for Real Estate is your go-to resource.

KANSAS HOUSING MARKET ACTIVITY



HOME PRICE APPRECIATION ^C



Federal Housing Finance Agency; Participating REALTOR® multiple listing services across Kansas; U.S. Bureau of the Census; WSU Center for Real Estate

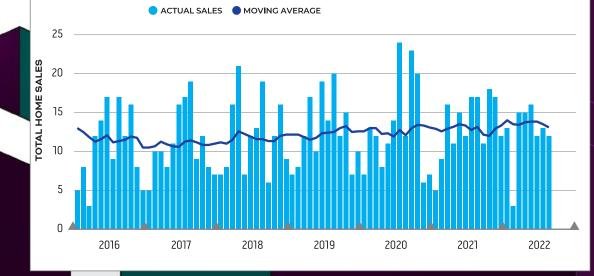
Total home sales in Kansas as reported by participating REALTOR[®] multiple listing services across the state

Single-family building permits issued in Kansas as reported by the U.S. Bureau of the Census

© Year-over-year percentage change in the Federal Housing Finance Agency all-transactions housing price index for Kansas, as measured using 4th quarter values


SEWARD COUNTY HOME SALES

30



Southwest Kansas Boar REALTOR[®] MLS systems

DUNCE OF CONTRACT OF CONTRACT



- ... Recession fears
- ... Runaway inflation
- ... Interest rate spikes

This year it seems like there's a new surprise around every corner. As in the past, the Seward County Housing Outlook is here to help you understand the local housing market as you find your way through the maze.

Dr. Stanley D. Longhofer Director, WSU Center for Real Estate wichita.edu/realestate



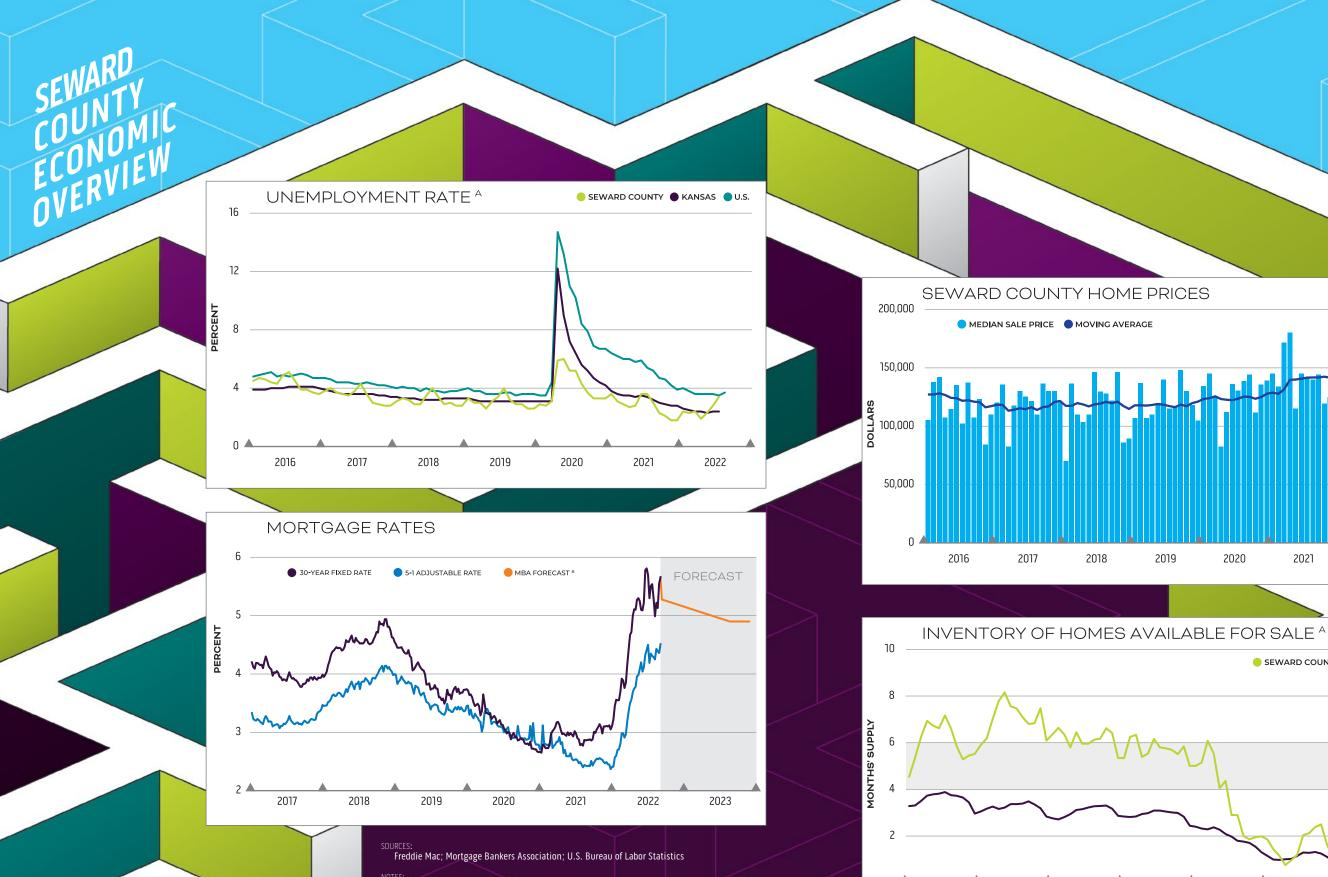
WICHITA STATE UNIVERSITY W. FRANK BARTON SCHOOL OF BUSINESS

THE SEWARD COUNTY HOUSING OUTLOOK IS MADE POSSIBLE BY:



Southwest Kansas Board of REALTORS® and participating Kansas

KANSAS ASSOCIATION OF REALTORS*



NOTES: Kansas and U.S. unemployment rate figures are seasonally adjusted (B) Mortgage Bankers Association August 2022 forecast of the 30-year conventional mortgage rate

SOURCES: Southwest Kansas Board of REALTORS® and participating Kansas REALTOR® MLS systems

2018

2019

Notes: ④ Active listings divided by the 12-month trailing moving average of sales

2017

2016

STATIS.

