SOURCES

Federal Housing Finance Agency National Association of REALTORS®
Participating REALTOR® multiple listing services across Kansas

by participating REATOR® multiple

© Year-over-year percentage change in

all-transactions housing price index for Kansas, as measured using

listing services across the state

U.S. Bureau of the Census

of the Census

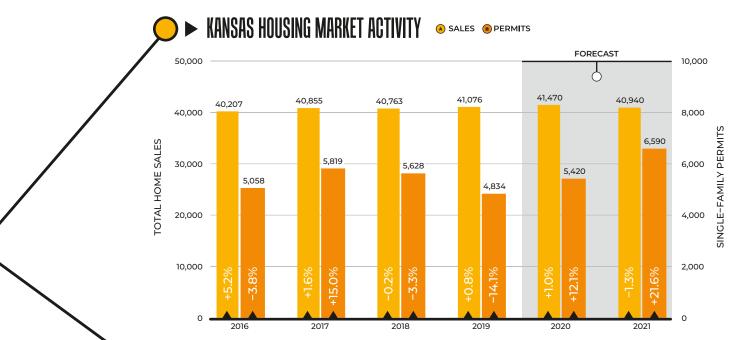
The WSU Center for Real Estate: Laying a Foundation for Real Estate in Kansas

real estate community and the academic programs at Wichita State University. Whether you want to better understand the area's real estate markets or engage our students as interns or full-time employees, the WSU Center for Real Estate is your go-to resource.

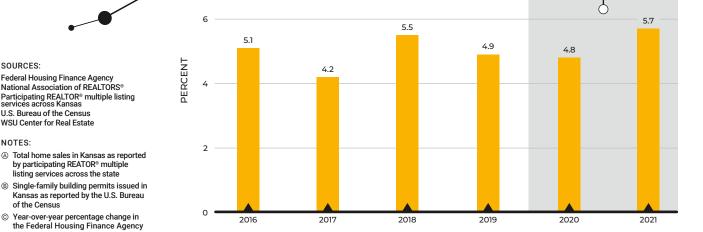
FOR THE LATEST DATA AND ANALYSIS ON REAL ESTATE MARKETS IN KANSAS, VISIT WICHITA.EDU/REALESTATE.

W. FRANK BARTON SCHOOL OF BUSINESS COUNTY HOUSING OUTLOOK I

KANSAS STATEWIDE HOUSING FORECAST



HOME PRICE APPRECIATION

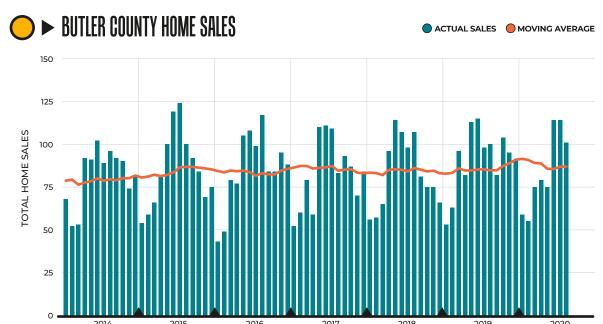


FORECAST

CONNECTIONS. If there's one thing we've learned so far this year, it's how deeply connected we are - physically, electronically, economically, socially. Even while it remains true that "all real estate markets are local," these connections bind us together across the state.

As we work our way through the effects of the pandemic in the coming year, it is my hope that we are able to restore and enrich the connections that will always matter most, those with our colleagues, friends and loved ones across the community.

Stan Longhafin Dr. Stanley D. Longhofer DIRECTOR, WSU CENTER FOR REAL ESTATE WICHITA.EDU/REALESTATE



THE BUTLER COUNTY HOUSING OUTLOOK IS MADE POSSIBLE BY

WICHITA STATE UNIVERSITY



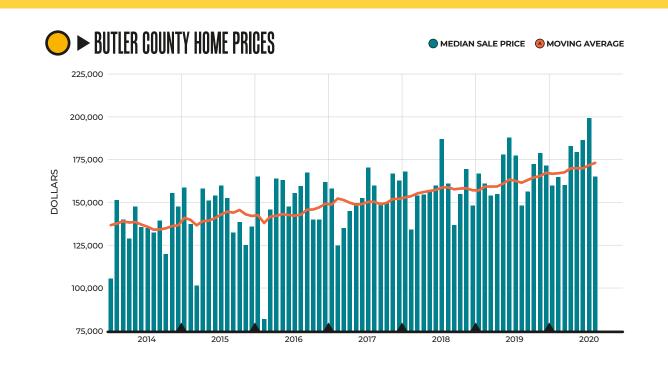
Security 1st Title

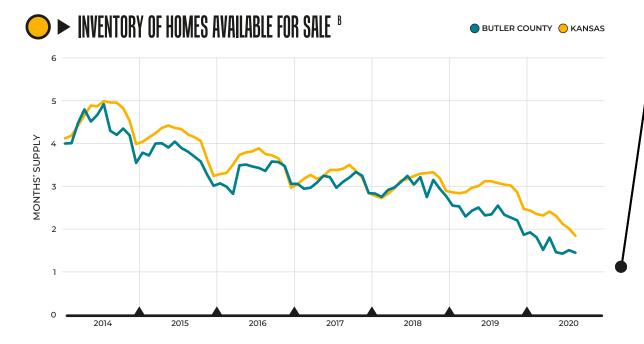
HOUSING 2021
MARKETS PORECAST

 ${\small \textcircled{\textbf{8}} \ \, \textbf{Mortgage Bankers Association August 2020 forecast of the 30-year conventional mortgage rate}}$

ECONOMIC OVERVIEW UNEMPLOYMENT RATE A ● BUTLER COUNTY ● KANSAS ● U.S. MORTGAGE RATES ○ 30-YEAR FIXED RATE ○ 5-1 ADJUSTABLE RATE ⑥ MBA FORECAST FORECAST SOURCES: Freddie Mac Mortgage Bankers Association U.S. Bureau of Labor Statistics Kansas and U.S. unemployment rate figures are seasonally adjusted

BUTLER COUNTY HOUSING STATISTICS





SOURCES:

South Central Kansas Multiple Listing Service and participating Kansas REALTOR® MLS systems

NOTES

 $\textcircled{3} \ \ \, \textbf{Twelve-month trailing moving average of the median sale price of all homes in Butler County}$

 $\ensuremath{\textcircled{\$}}$ Active listings divided by the 12-month trailing moving average of sales