

Seward County Housing Outlook

2020 Kansas Housing Markets Forecast

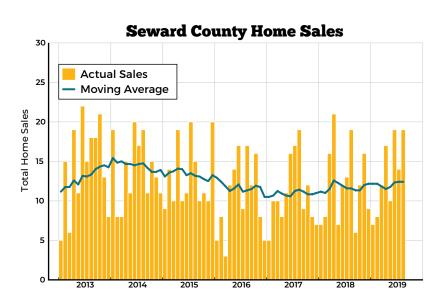
There's a proud history of real estate in Kansas. In this year's Seward County Housing Outlook, we offer you a glimpse of the scenes and images that laid the foundation for where we are today. As you look ahead to what's in store in the coming year, we hope you enjoy this look back at the past.

Dr. Stanley D. Longhofer

Director, WSU Center for Real Estate wichita.edu/realestate







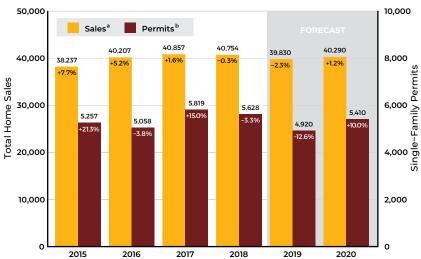
rces: Southwest Kansas Board of REALTORS® and participating Kansas REALTOR® MLS systems

The Seward County Housing Outlook is made possible by

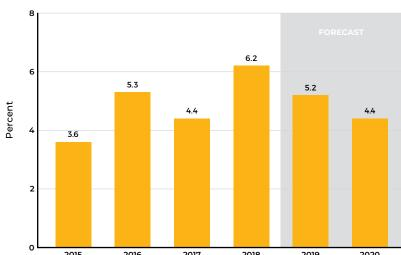


Kansas Statewide Housing Forecast

Kansas Housing Market Activity



Home Price Appreciation^c



Sources: Federal Housing Finance Agency, National Association of REALTORS®, Participating REALTOR® multiple listing services across Kansas, U.S. Bureau of the Census,

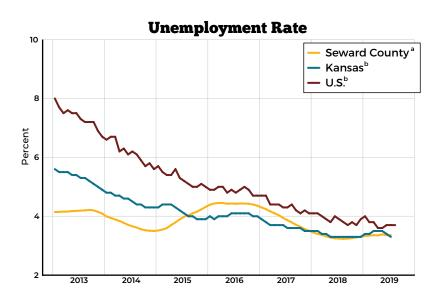
- a) Total home sales in Kansas as reported by participating REALTOR® multiple listing services
- b) Single-family building permits issued in Kansas as reported by the U.S. Bureau of the Census c) Year-over-year percentage change in the Federal Housing Finance Agency all-transactions housing price index for Kansas, as measured using 4th quarter values



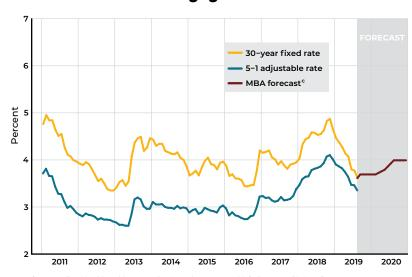
DESIGN BY VISUAL FUSION GRAPHIC DESIGN STUDIO Front and back cover images courtesy of the University of Kansas, Spencer Library. WICHITA STATE UNIVERSITY W. Frank Barton School of Business Center for Real Estate Seward County Housing Outlook 2020 Kansas Housing Markets Forecast

Economic Overview

Mortgage Rates to Remain Below 4 Percent



Mortgage Rates



Sources: Freddie Mac, Mortgage Bankers Association, U.S. Bureau of Labor Statistics

Notes:


a) Twelve-month trailing moving average of the Seward County unemployment rate


b) Seasonally adjusted

c) Mortgage Bankers Association August 2019 forecast of the 30-year conventional mortgage rate

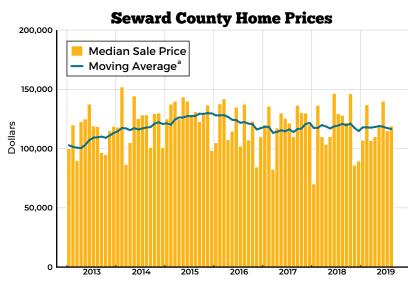


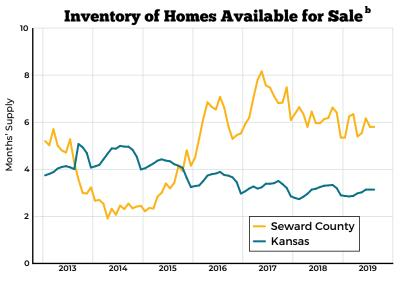






Seward County Housing Statistics





 $Sources: Southwest\ Kansas\ Board\ of\ REALTORS @\ and\ participating\ Kansas\ REALTOR @\ MLS\ systems$

Masa.

a) Twelve-month trailing moving average of the median sale price of all homes in Seward County b) Active listings divided by the 12-month trailing moving average of sales

For the latest data and analysis on real estate markets in Kansas, visit wichita.edu/realestate.