

# **Finney County Housing Outlook**

2020 Kansas Housing Markets Forecast

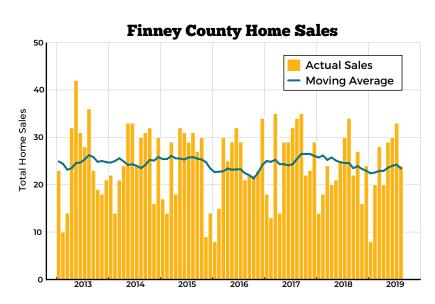
There's a proud history of real estate in Kansas. In this year's Finney County Housing Outlook, we offer you a glimpse of the scenes and images that laid the foundation for where we are today. As you look ahead to what's in store in the coming year, we hope you enjoy this look back at the past.

## **Dr. Stanley D. Longhofer**

Director, WSU Center for Real Estate wichita.edu/realestate







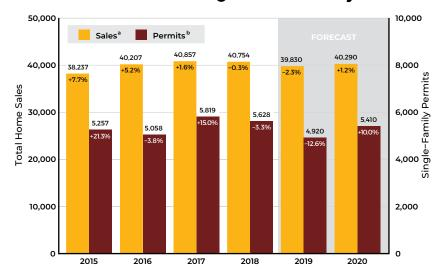
Sources: Garden City Board of REALTORS® and participating Kansas REALTOR® MLS systems

The Finney County Housing Outlook is made possible by

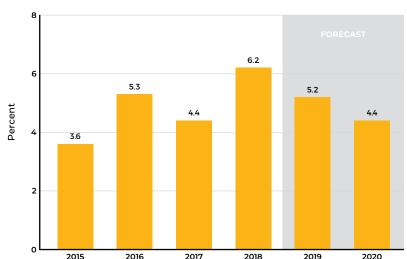


# **Kansas Statewide Housing Forecast**

## **Kansas Housing Market Activity**



# Home Price Appreciation<sup>c</sup>



Sources: Federal Housing Finance Agency, National Association of REALTORS®, Participating REALTOR® multiple listing services across Kansas, U.S. Bureau of the Census,

- a) Total home sales in Kansas as reported by participating REALTOR® multiple listing services
- b) Single-family building permits issued in Kansas as reported by the U.S. Bureau of the Census c) Year-over-year percentage change in the Federal Housing Finance Agency all-transactions housing price index for Kansas, as measured using 4th quarter values



Wichita State

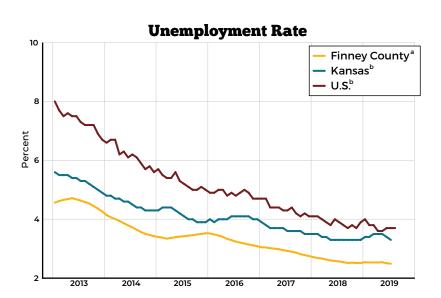


River

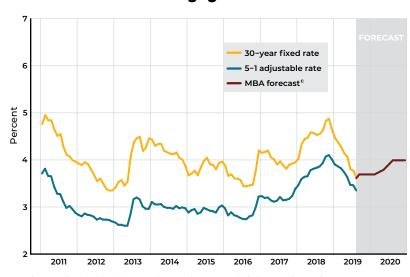
DESIGN BY VISUAL FUSION GRAPHIC DESIGN STUDIO Front and back cover images courtesy of the Library of Congress, www.loc.gov/item/sanborn02965\_003 W. Frank Barton School of Business Finney County Housing Outlook 2020 Kansas Housing Markets Forecast

# **Economic** Overview

Mortgage Rates to Remain Below 4 Percent



## **Mortgage Rates**




Sources: Freddie Mac, Mortgage Bankers Association, U.S. Bureau of Labor Statistics


a) Twelve-month trailing moving average of the Finney County unemployment rate

c) Mortgage Bankers Association August 2019 forecast of the 30-year conventional mortgage rate

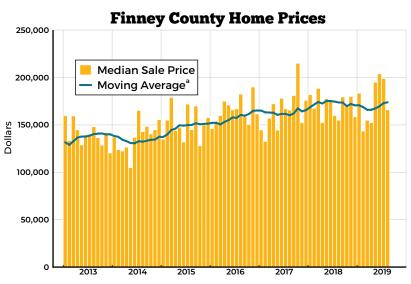


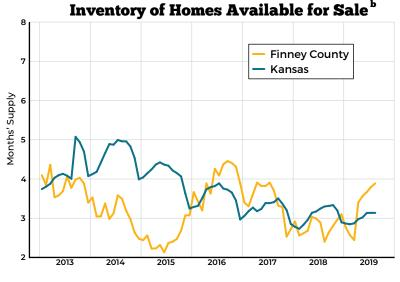






# Finney County Housing Statistics





Sources: Garden City Board of REALTORS® and participating Kansas REALTOR® MLS systems

a) Twelve-month trailing moving average of the median sale price of all homes in Finney County b) Active listings divided by the 12-month trailing moving average of sales

