COUNTY HOUSE

ELLIS COUNTY HOME SALES

ACTUAL SALES MOVING AVERAGE

60

20
2016 2017 2018 2019 2020 2021 2022

- ... Bidding wars
- ... Recession fears
- ... Runaway inflation
- ... Interest rate spikes

This year it seems like there's a new surprise around every corner. As in the past, the Ellis County Housing Outlook is here to help you understand the local housing market as you find your way through the maze.

Dr. Stanley D. Longhofer Director, WSU Center for Real Estate wichita.edu/realestate



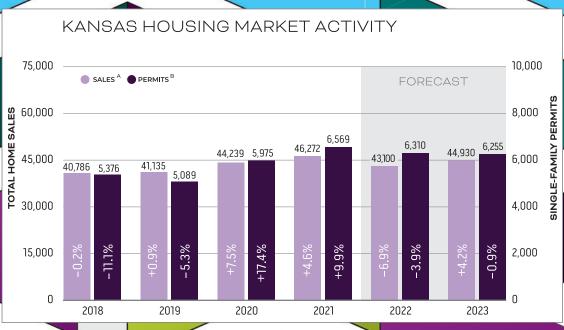
WICHITA STATE UNIVERSITY W. Frank Barton SCHOOL OF BUSINESS

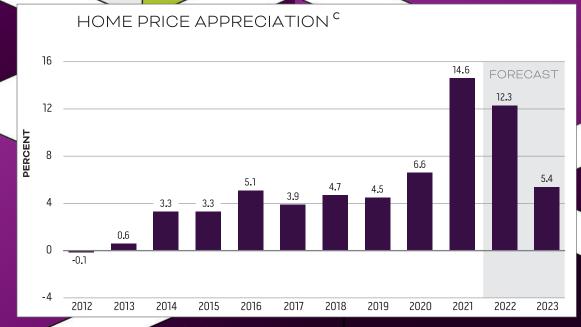
THE ELLIS COUNTY HOUSING OUTLOOK IS MADE POSSIBLE BY:



KANSAS ASSOCIATION OF REALTORS* KANSAS KANSAS STATEWIDE STATEWIDE HOUSING HOUSING FORECAST

The Center for Real Estate was created to help deepen the connections between the region's professional real estate community and the academic programs at Wichita State University. Whether you want to better understand the area's real estate markets or engage our students as interns or full-time employees, the WSU Center for Real Estate is your go-to resource.

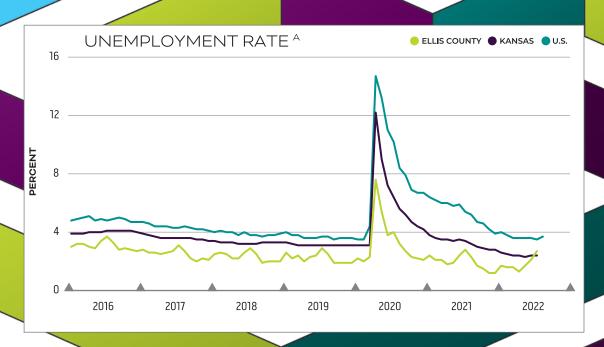


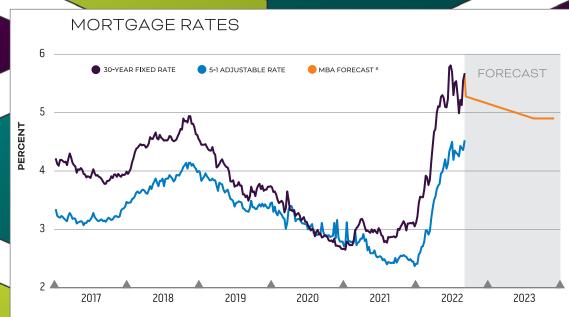


Federal Housing Finance Agency; Participating REALTOR® multiple listing services across Kansas; U.S. Bureau of the Census; WSU Center for Real Estate

- (A) Total home sales in Kansas as reported by participating REALTOR® multiple listing services across the state
- ® Single-family building permits issued in Kansas as reported by the U.S. Bureau of the Census
- © Year-over-year percentage change in the Federal Housing Finance Agency all-transactions housing price index for Kansas, as measured using 4th quarter values

ELLIS COUNTY CONOMIC ECONOMIC ECONOMIC OVERVIEW

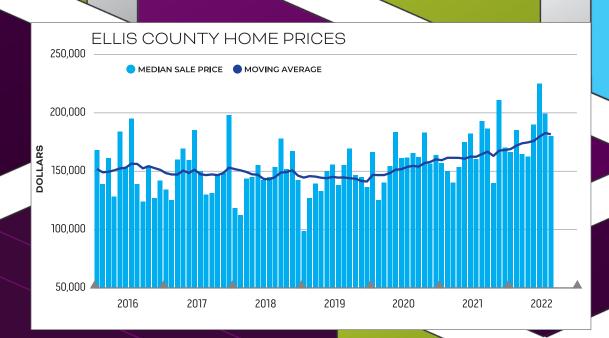


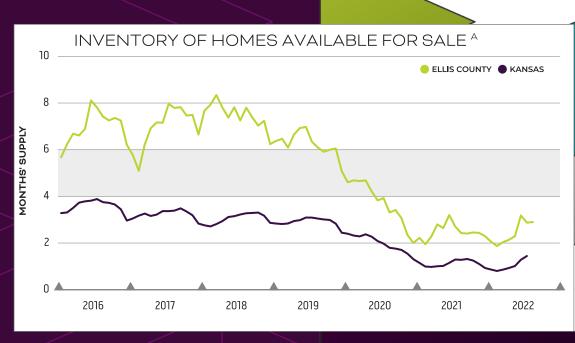


SOURCES:
Freddie Mac; Mortgage Bankers Association; U.S. Bureau of Labor Statistics

- (A) Kansas and U.S. unemployment rate figures are seasonally adjusted
- ® Mortgage Bankers Association August 2022 forecast of the 30-year conventional mortgage rate

COUNTY HOUSING STATISTICS





SOURCES:
Hays Board of REALTORS® and participating Kansas REALTOR® MLS systems
Notes:
Active listings divided by the 12-month trailing moving average of sales