

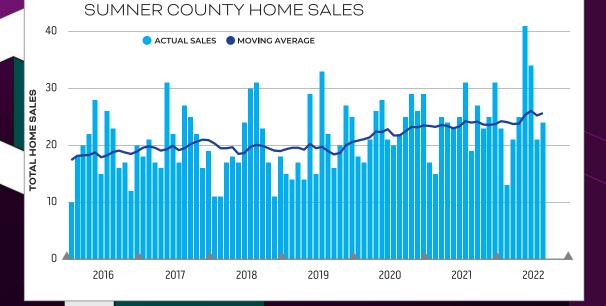
- ... Bidding wars
- ... Recession fears
- ... Runaway inflation
- ... Interest rate spikes

This year it seems like there's a new surprise around every corner. As in the past, the Sumner County Housing Outlook is here to help you understand the local housing market as you find your way through the maze.

Dr. Stanley D. Longhofer Director, WSU Center for Real Estate wichita.edu/realestate



WICHITA STATE UNIVERSITY W. FRANK BARTON SCHOOL OF BUSINESS



THE SUMNER COUNTY HOUSING OUTLOOK IS MADE POSSIBLE BY:



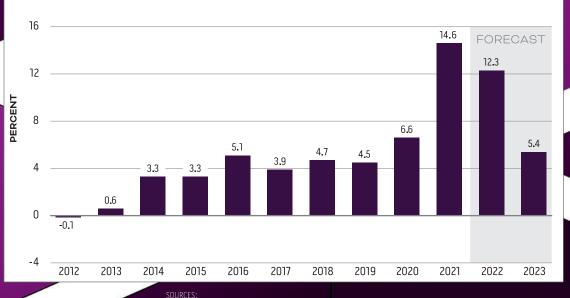
South Central Kansas Multiple Listing Service and participating Kansas REALTOR® MLS systems

FOR THE LATEST DATA AND ANALYSIS ON REAL ESTATE MARKETS IN KANSAS, VISIT WICHITA.EDU/REALESTATE



The Center for Real Estate was created to help deepen

HOME PRICE APPRECIATION C



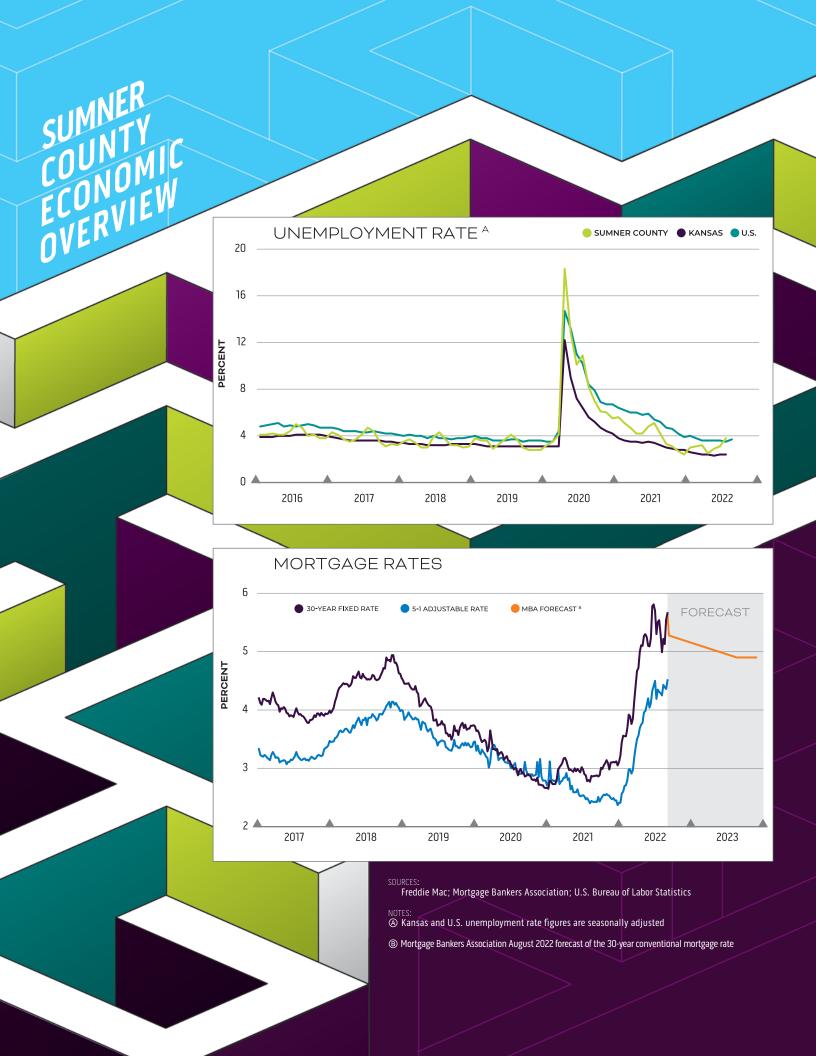
Federal Housing Finance Agency; Participating REALTOR® multiple listing services across Kansas; U.S. Bureau of the Census; WSU Center for Real Estate

IOTES:

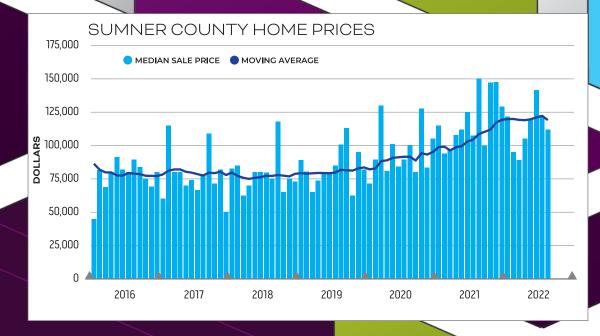
(A) Total home sales in Kansas as reported by participating REALTOR® multiple listing services across the state

[®] Single-family building permits issued in Kansas as reported by the U.S. Bureau of the Census

© Year-over-year percentage change in the Federal Housing Finance Agency all-transactions housing price index for Kansas, as measured using 4th quarter values







INVENTORY OF HOMES AVAILABLE FOR SALE A 6 5 MONTHS' SUPPLY 4 SUMNER COUNTY KANSAS 3 2 ٦ 0 4 2016 2017 2018 2019 2020 2021 2022

SOURCES: South Central Kansas Multiple Listing Service and participating Kansas REALTOR® MLS systems

Notes: Active listings divided by the 12-month trailing moving average of sales