## 20 22

## **KANSAS HOUSING MARKETS FORECAST** SALINE COUNTY HOUSING OUTLOOK

In the midst of a pandemic and its consequent economic turmoil, it may seem that Kansas housing markets are defying gravity. The tightest inventories in history have led to bidding wars, rapidly rising home prices, ... and buyer fatigue. Will the market continue a meteoric rise? Or come crashing back to earth?

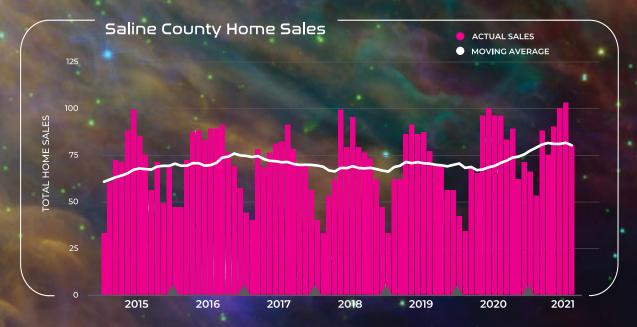
As we navigate into the uncharted void, this year's Saline County Housing Outlook is here to give you the guidance you need to explore a housing market that is Out of this World!





WICHITA STATE UNIVERSITY





Sources: Great Plains Association of REALTORS® and participating Kansas REALTOR® MLS systems

THE SALINE COUNTY HOUSING OUTLOOK IS MADE POSSIBLE BY



# Unemployment Rate a SALINE COUNTY KANSAS U.S. 12 Wortgage Rates 6 5

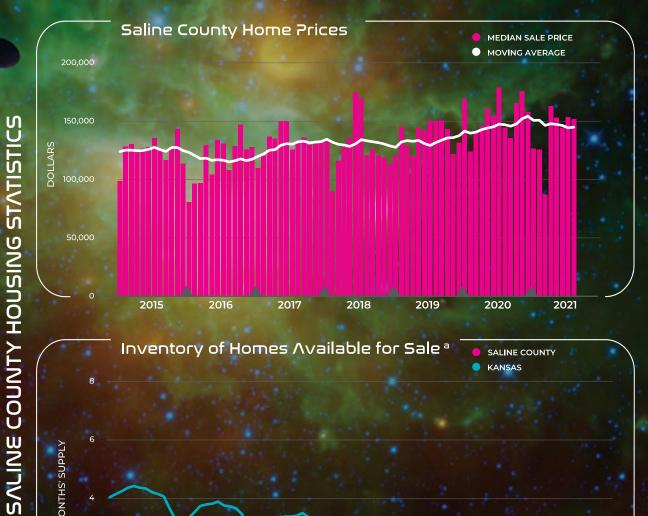
## Mortgage Rates 6 5 2 30-YEAR FIXED RATE 5-1 ADJUSTABLE RATE MBA FORECAST 1 2016 2017 2018 2019 2020 2021 2022

Sources: Freddie Mac, Mortgage Bankers Association, U.S. Bureau of Labor Statistics

## Notes

- a) Kansas and U.S. unemployment rate figures are seasonally adjusted
- b) Mortgage Bankers Association August 2021 forecast of the 30-year conventional mortgage rate







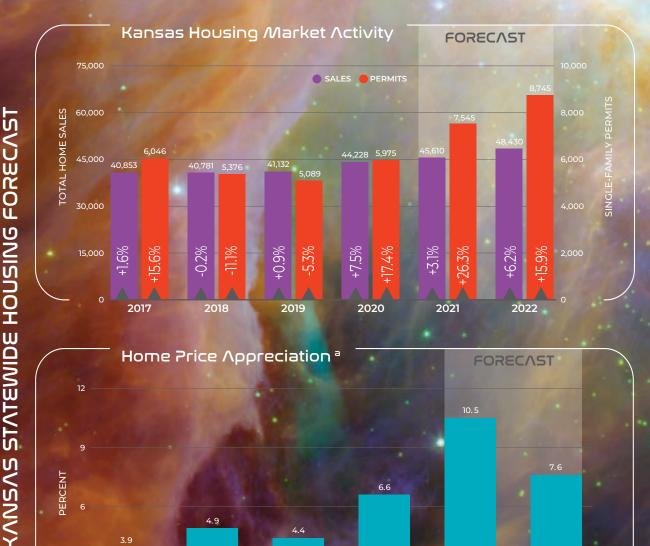
Sources: Great Plains Association of REALTORS® and participating Kansas REALTOR® MLS systems

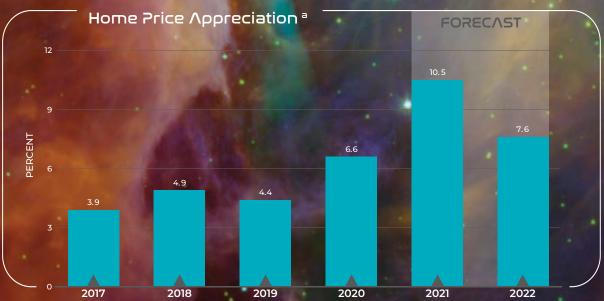
a) Active listings divided by the 12-month trailing moving average of sales



## The WSU Center for Real Estate: Laying a Foundation for Real Estate in Kansas

The Center for Real Estate was created to help deepen the connections between the region's professional real estate community and the academic programs at Wichita State University. Whether you want to better understand the area's real estate markets or engage our students as interns or full-time employees, the WSU Center for Real Estate is your go-to resource.





Sources: Federal Housing Finance Agency, Participating REALTOR® multiple listing services across Kansas, U.S. Bureau of the Census,

a) Year-over-year percentage change in the Federal Housing Finance Agency all-transactions housing price index for Kansas, as measured using 4th quarter values