

# HOUSING FOREGAST LESS AND LANGE FOR LANGE FOR

**CONNECTIONS.** If there's one thing we've learned so far this year, it's how deeply connected we are – physically, electronically, economically, socially. Even while it remains true that "all real estate markets are local," these connections bind us together within the metropolitan area and across the state.

As we work our way through the effects of the pandemic in the coming year, it is my hope that we are able to restore and enrich the connections that will always matter most, those with our colleagues, friends and loved ones across the community.

Stan Longhofer

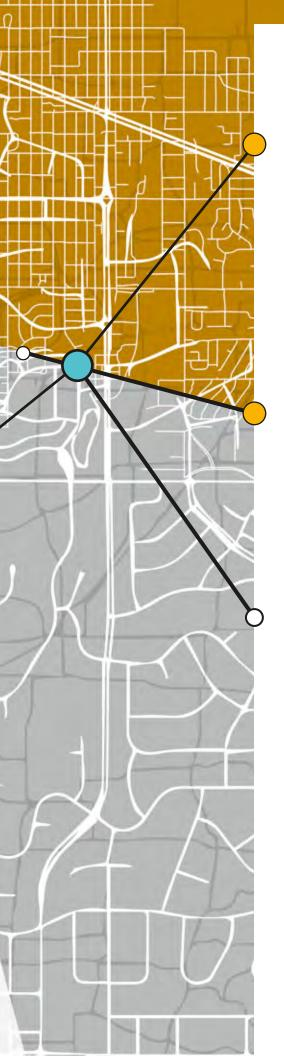
Dr. Stanley D. Longhofer

DIRECTOR, WSU CENTER FOR REAL ESTATE WICHITA.EDU/REALESTATE



WICHITA STATE UNIVERSITY

W. FRANK BARTON
SCHOOL OF BUSINESS



Thanks to the many colleagues and friends who have helped make this forecast possible:

#### Nate Bell

WSU CENTER FOR REAL ESTATE

#### Karen Gehle

KANSAS ASSOCIATION OF REALTORS®

#### Jeremy Hill

WSU CENTER FOR ECONOMIC
DEVELOPMENT AND
BUSINESS RESEARCH

#### **Rob Hulse**

LAWRENCE BOARD OF REALTORS®

Participants in the 2020 Lawrence Real Estate Roundtable

We are especially grateful to Meritrust Credit Union and Security 1st Title for underwriting the cost of preparing this year's Lawrence Housing Forecast:



# Security 1st Title

# Meritrust HOME LOANS

We are also grateful to the REALTOR® boards and multiple listing services that have provided much of the data used to prepare this forecast:

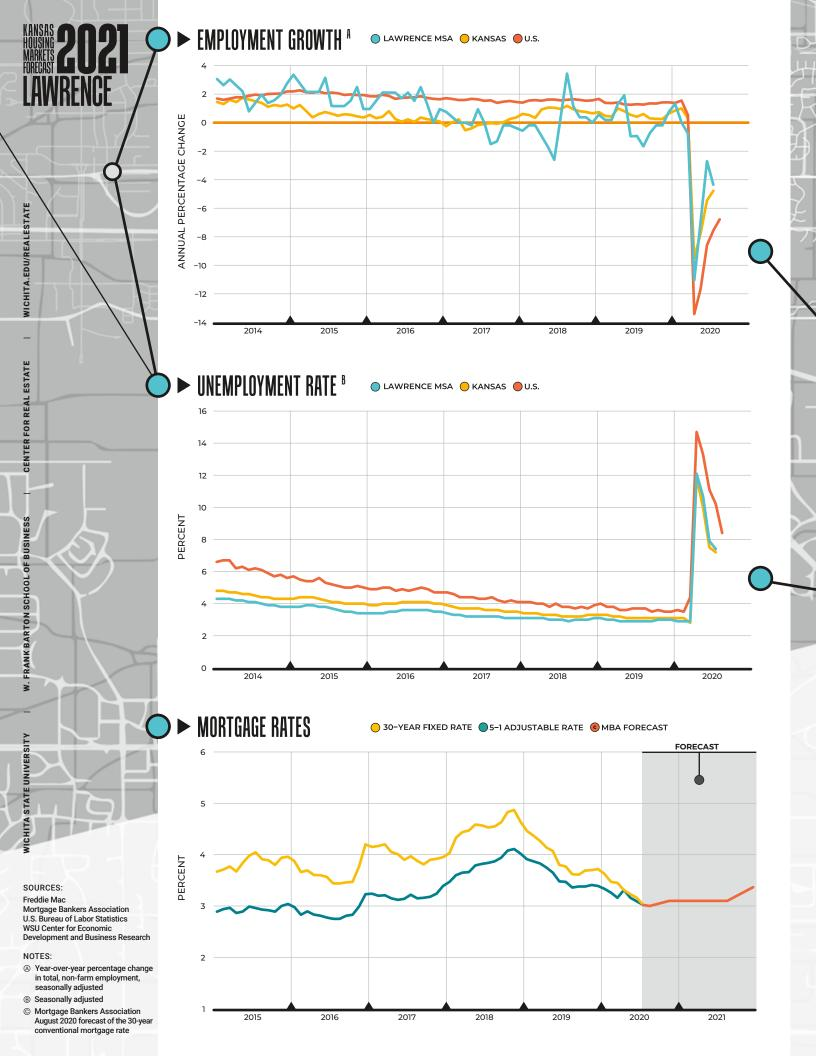




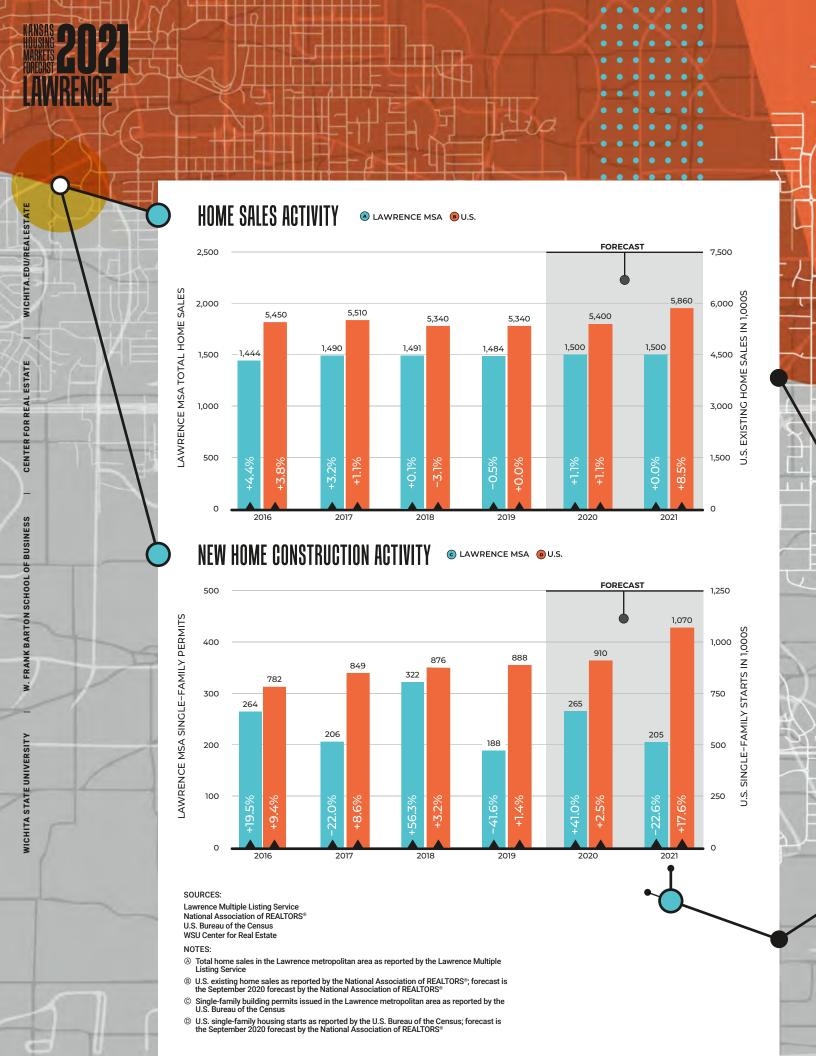
Participating REALTOR® MLS systems across Kansas

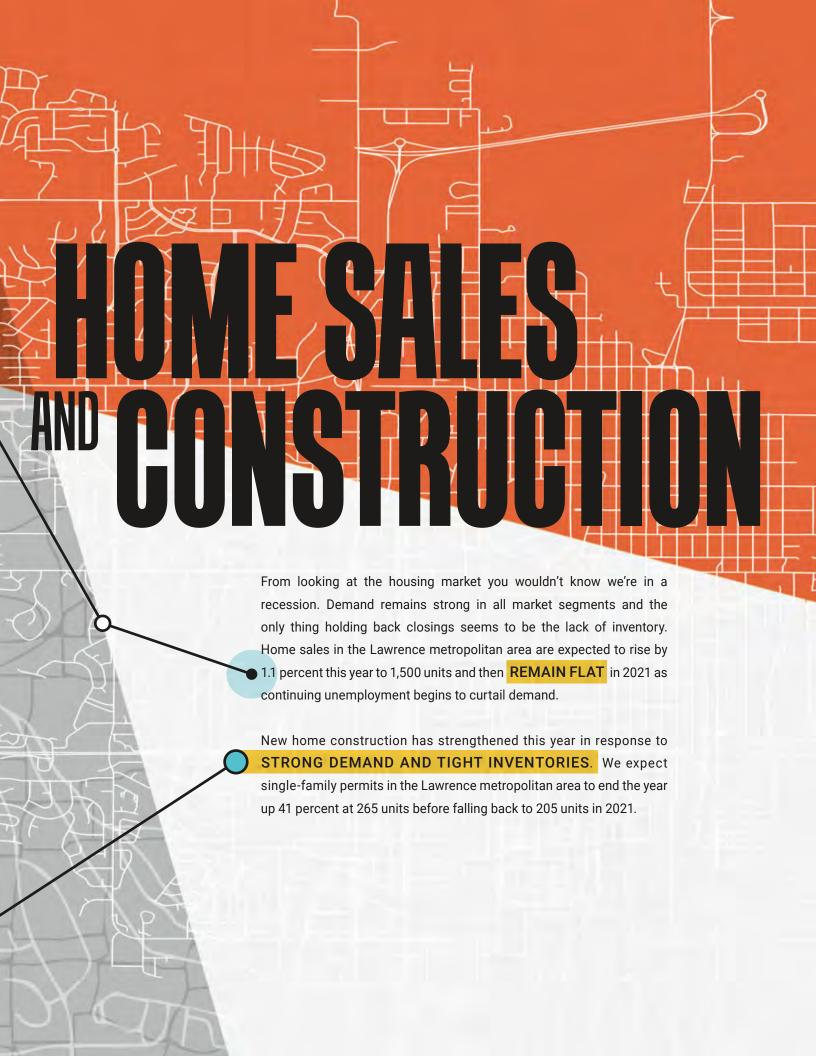
DESIGN BY







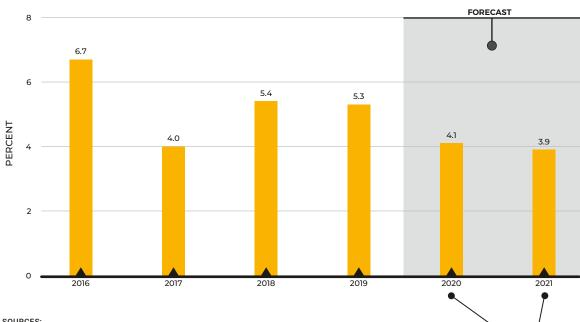




#### ► HOME INVENTORY BY PRICE RANGE®



#### HOME PRICE APPRECIATION B



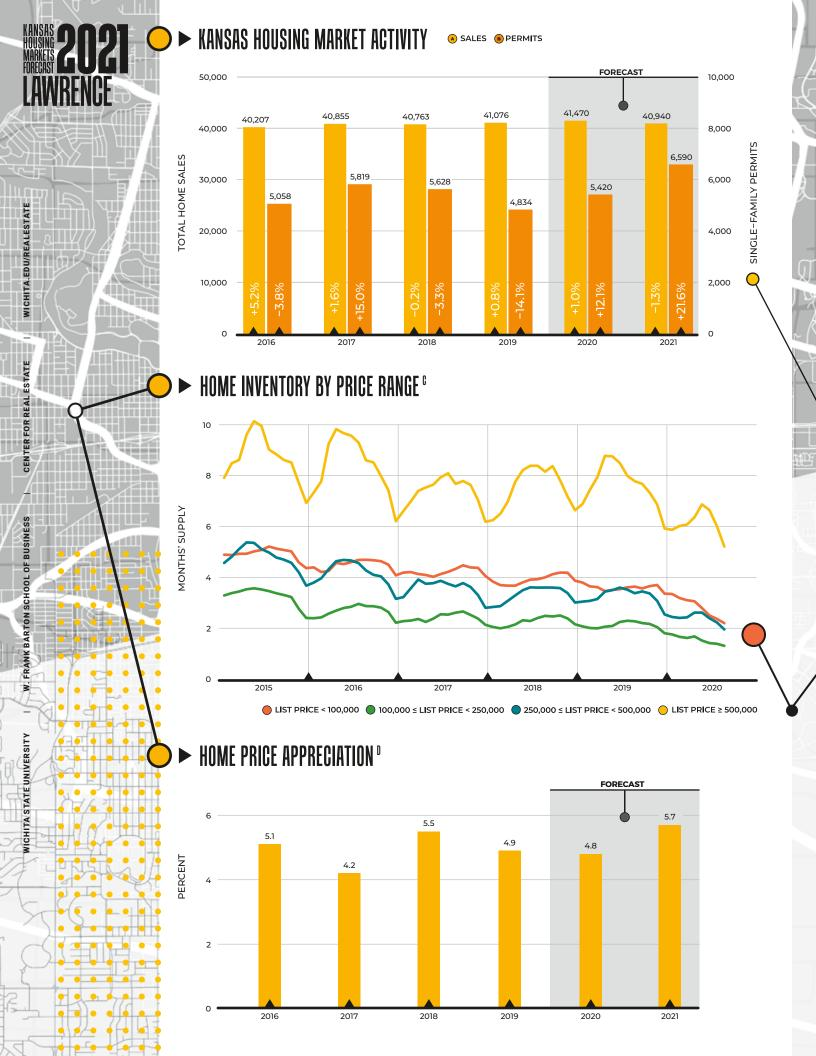
#### SOURCES:

Federal Housing Finance Agency Lawrence Multiple Listing Service National Association of REALTORS®

#### NOTES:

- (A) Active listings divided by the 12-month trailing moving average of sales, segmented by list price

# **BALANCED MARK** For many years it has been a sellers' market for modestly priced homes, while the upper end of the market has struggled. Over the past year, however, inventories have become equally tight for homes priced between \$300,000 AND \$500,000 and even the \$500,000 and up segment has begun to look more balanced, with just a 6 months' supply at the end of August. All of this means that home price appreciation will continue at a healthy clip. We expect Lawrence metropolitan area HOME VALUES TO RISE by 4.1 percent this year followed by another 3.9 percent gain in 2021.



Job losses due to the pandemic have done little to diminish the demand for homes across the state. At the same time, INVENTORIES ARE AT HISTORIC LOWS across all price ranges of homes. As a result, home sales across the state should end the year only slightly higher than 2019, up 1 percent to 41,470 units. Next year sales are expected to fall to 40,940 units as the ongoing effects of the recession are felt across the state.

The lack of supply is finally spurring a **SURGE IN NEW HOME CONSTRUCTION** activity across the state. Single-family permits are expected to rise by 12.1 percent this year, followed by an even stronger 21.6 percent gain in 2021, with most of the gains being seen in the Kansas City area.


Continuing tight inventories are causing existing home prices to rise at a healthy pace across the state. We project that typical home values will end the year up 4.8 percent, followed by another 5.7 percent increase in 2021.

#### SOURCES:

Federal Housing Finance Agency National Association of REALTORS® Participating REALTOR® multiple listing services across Kansas U.S. Bureau of the Census WSU Center for Real Estate

#### NOTES:

- Total home sales in Kansas as reported by participating REATOR<sup>®</sup> multiple listing services across the state
- Single-family building permits issued in Kansas as reported by the U.S. Bureau of the Census
- © Active listings divided by the 12-month trailing moving average of sales, segmented by list price
- Year-over-year percentage change in the Federal Housing Finance Agency all-transactions housing price index for Kansas, as measured using 4th quarter values



### The WSU Center for Real Estate: Laying a Foundation for Real Estate in Kansas

The WSU Center for Real Estate prepares housing market forecasts for each of the major markets across the state. A summary of those forecasts is provided here.

#### To DOWNLOAD A COPY OF THE COMPLETE FORECAST

for each market, visit our website at wichita.edu/realestate.

While there, you can also explore the wealth of additional data and analysis we provide on housing markets across the state.

#### SOURCES:

Federal Housing Finance Agency
Flint Hills Association of REALTORS®
Heartland Multiple Listing Service
Kansas Association of REALTORS®
and participating multiple listing services across Kansas
Lawrence Multiple Listing Service
South Central Kansas Multiple Listing Service
Sunflower Association of REALTORS®
U.S. Bureau of the Census
Withta Area Builders Association
WSU Center for Real Estate

#### NOTES

- $\, \bigcirc \,$  Total home sales, average price and sales volume figures include both existing and new home sales
- O Building permits reflect single-family residential building permits
- Home price appreciation figures are the year-over-year percentage change in the Federal Housing Finance Agency all-transactions house price index, as measured using 4th quarter values
- O Kansas City figures include transactions from both Kansas and Missouri

FRANK BARTON SCHOOL

			_	SI	
		_ (	_		
			•		
	_		_		

• • • • •

した。アプランプ

				IOKL	.CA31	
	2016	2017	2018	2019	2020	2021
Kansas (Statewide)	`					
Total Home Sales	40,207	40,855	40,763	41,076	41,470	40,940
Building Permits	5,058	5,819	5,628	4,834	5,420	6,590
Home Price Appreciation	5.1%	4.2%	5.5%	4.9%	4.8%	5.7%
Sales Volume (in millions)	\$7,745	\$8,123	\$8,490	\$8,897		
Average Price	\$192,630	\$198,830	\$208,280	\$216,610		
Kansas City Area (KS & M	0)					
Total Home Sales	38,733	39,821	40,617	39,896	39,500	39,080
Building Permits	5,258	5,920	5,714	4,827	5,560	7,045
Home Price Appreciation	5.9%	6.8%	8.2%	5.4%	6.0%	6.5%
Sales Volume (in millions)	\$8,296	\$8,956	\$9,620	\$10,026		
Average Price	\$214,189	\$224,904	\$236,855	\$251,312		
Lawrence MSA						
Total Home Sales	1,444	1,490	1,491	1,484	1,500	1,500
<b>Building Permits</b>	264	206	322	188	265	205
Home Price Appreciation	6.7%	4.0%	5.4%	5.3%	4.1%	3.9%
Sales Volume (in millions)	\$309	\$327	\$356	\$365		
Average Price	\$213,734	\$219,273	\$238,817	\$245,839		
Manhattan MSA						
Total Home Sales	1,285	1,353	1,462	1,535	1,790	1,780
<b>Building Permits</b>	271	269	214	245	210	225
Home Price Appreciation	7.0%	0.3%	1.1%	4.3%	3.5%	3.7%
Sales Volume (in millions)	\$260	\$276	\$289	\$308		
Average Price	\$202,121	\$204,323	\$197,646	\$200,755		
Topeka Area						
Total Home Sales	3,236	3,217	3,320	3,128	3,250	3,150
<b>Building Permits</b>	301	277	276	249	305	335
Home Price Appreciation	2.2%	3.0%	5.5%	5.8%	4.0%	4.1%
Sales Volume (in millions)	\$460	\$487	\$505	\$484		
Average Price	\$142,168	\$151,242	\$151,981	\$154,581		
Wichita Area						
Total Home Sales	10,368	10,475	10,384	10,815	10,790	10,530
<b>Building Permits</b>	1,063	1,081	993	1,071	1,205	1,125
Home Price Appreciation	5.4%	3.2%	3.9%	5.3%	6.6%	5.6%
Sales Volume (in millions)	\$1,631	\$1,651	\$1,721	\$1,883		
Average Price	\$157,286	\$157,650	\$165,780	\$174,073		
	,					



# **CENTER FOR REAL ESTATE CONTRIBUTORS**

THE CENTER FOR REAL ESTATE RECEIVES NO STATE FUNDING.

OUR ACTIVITIES ARE SUPPORTED ENTIRELY THROUGH GIFTS FROM GENEROUS SUPPORTERS THROUGHOUT THE REGION:





Security 1st Title















WICHITA STATE UNIVERSITY

W. FRANK BARTON SCHOOL OF BUSINESS

# GENTER FUR RESERVED AS INCIDENT OF THE PROPERTY OF THE PR

The Center for Real Estate was created to help deepen the connections between the region's professional real estate community and the academic programs at Wichita State University. Whether you want to better understand the area's real estate markets or engage our students as interns or full-time employees,

THE WSU CENTER FOR REAL ESTATE IS YOUR GO-TO RESOURCE.

#### W. Frank Barton School of Business

The W. Frank Barton School of Business is home to some of the best programs, brightest minds and biggest opportunities in Kansas. From the largest selection of AACSB-accredited programs in the state to the limitless opportunities for applied learning in Kansas' business hub, Barton School students have everything they need for career success.

**BARTON RESEARCH CONNECTION:** WICHITA.EDU/BARTONSCHOOL/RESEARCH



WICHITA STATE UNIVERSITY

W. FRANK BARTON SCHOOL OF BUSINESS



# Security 1st Title

We Protect Property Rights. Security 1st Title offers licensed and trained professionals to assist you with your local and national title and closing needs. Our local, experienced staff delivers exceptional service to the protect property rights of homeowners and lenders. Our team has extensive knowledge and experience in handling residential, commercial, new construction, refinance and relocation transactions. Find us online at, www.security1st.com, to contact our local office for more details on how we can assist you.

## Meritrust HOME LOANS

Meritrust Credit Union has been helping its members do more with their money since 1935. Meritrust is headquartered in Wichita, Kansas, with branches also located in Andover, Derby, Lawrence and Manhattan, Kansas. It's easy to join Meritrust, and membership is open to most anyone. Our team of lending experts brings simplicity to the home-buying process, and in-house payments, processing and servicing continue to provide members peace of mind into the future. With a mission of improving the lives of members and the communities it serves, Meritrust offers consumers and businesses the products, services, tools and education they need to achieve their financial well-being goals with confidence, including flexible mortgage programs. For more information, visit meritrusthomeloans.com. Federally insured by NCUA. Equal Housing Lender. Subject to approval.





Wichita State University

W. FRANK BARTON SCHOOL OF BUSINESS

